





# Growing USG Market Share through Precision Recruiting

Presented to the Board of Regents May 2017

# Purpose: Develop and demonstrate innovative ways to analyze and leverage USG enrollment data for student success.











Longitudinal student enrollment database (2002 to 2014)

#### **Student Profile Report**

Student demographics and institution catchment areas

### **Student Progression Report**

Successful paths to graduation

### **Transfer Student Report**

Transfer student patterns within the USG system


### First-time Freshman Report

Georgia High School to USG pipeline





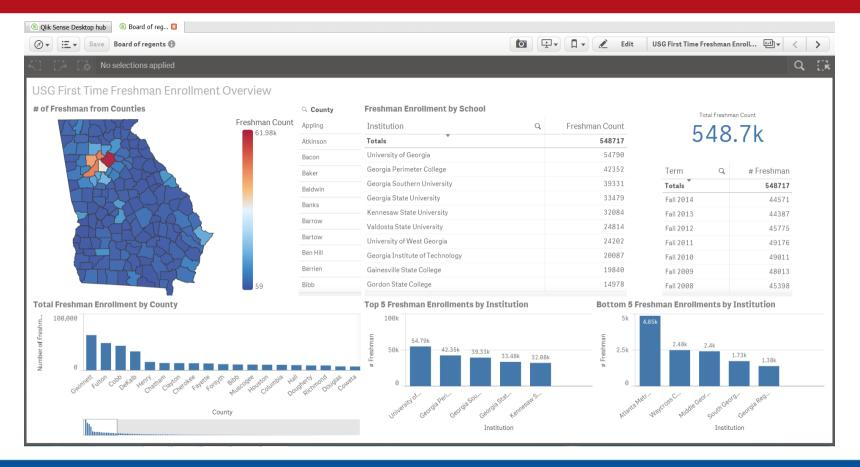
### Data Visualization: Intra USG System Transfers



Note: This visualization uses color blind accessible colors











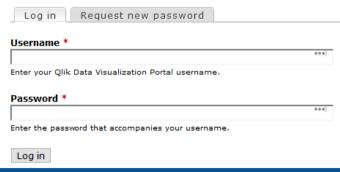
### **Qlik Data Portal**

#### URL: qliksense.itos.uga.edu





#### **Qlik Data Visualization Portal**

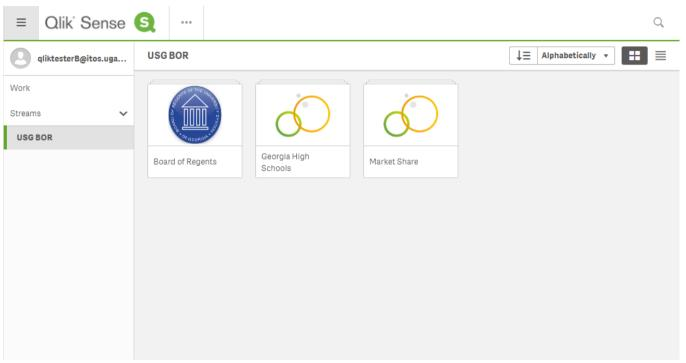






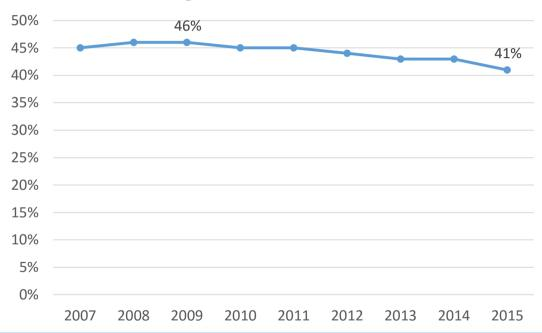
### Qlik Data Portal

#### URL: qliksense.itos.uga.edu



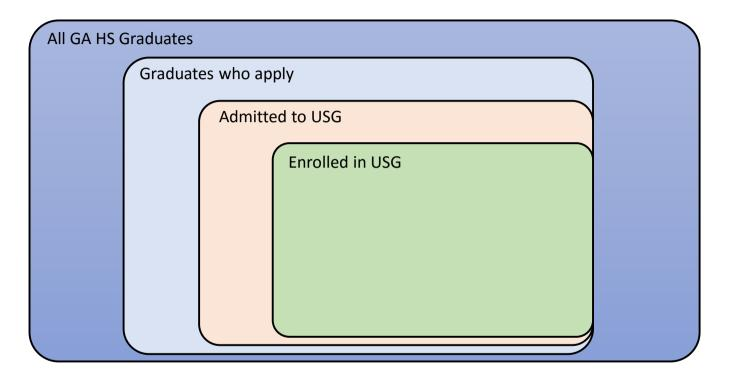
### **USG Enrollment Trend**

# USG Enrollment Percentage of GA Public High School Graduates



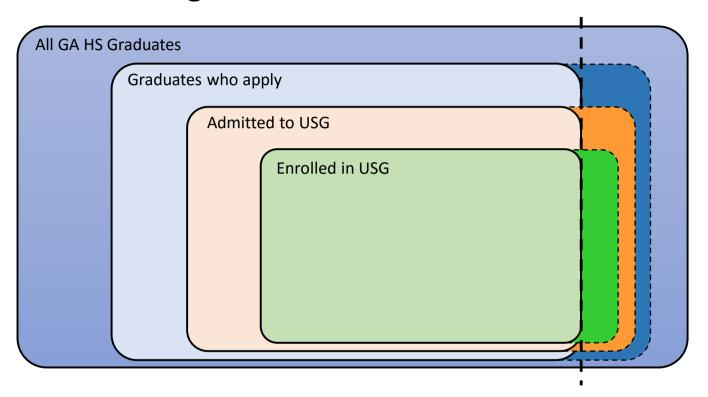


# Market Share Strategies





# Market Share Strategies





#### **Data Sources**



Number of HS Graduates and Outcomes



Number of SAT Takers and Score Distribution





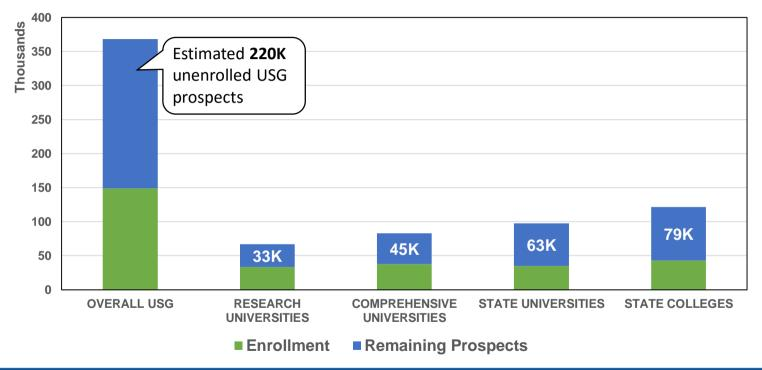
First Time Freshman Enrollment and SAT Score





### Estimated Maximal Market Share

#### From Fall 2012 to Fall 2015



### Data in the App about Georgia Public High Schools



Estimated number of prospects from each HS to each USG Sector



Enrollment from each HS to each USG sector



Possibly underserved populations

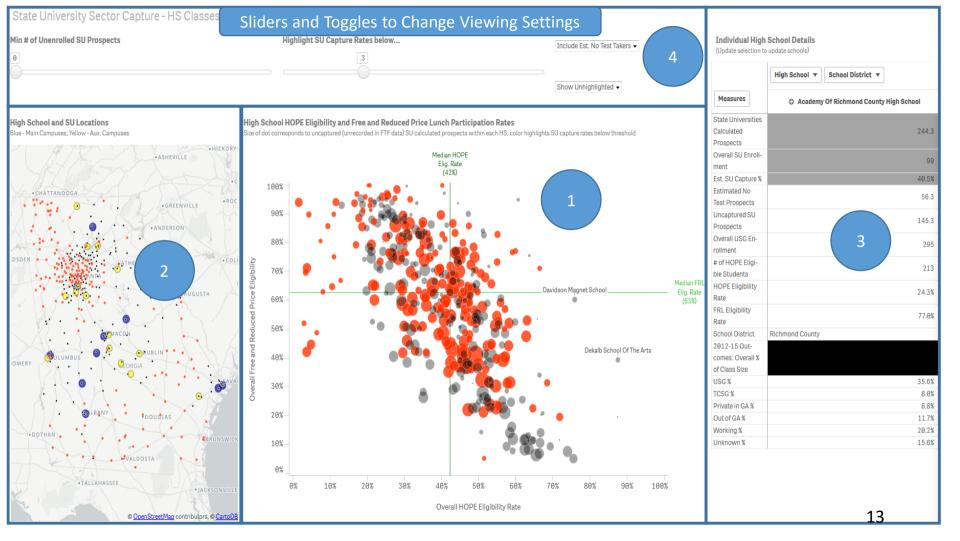


Employment and education patterns of HS graduates from each HS

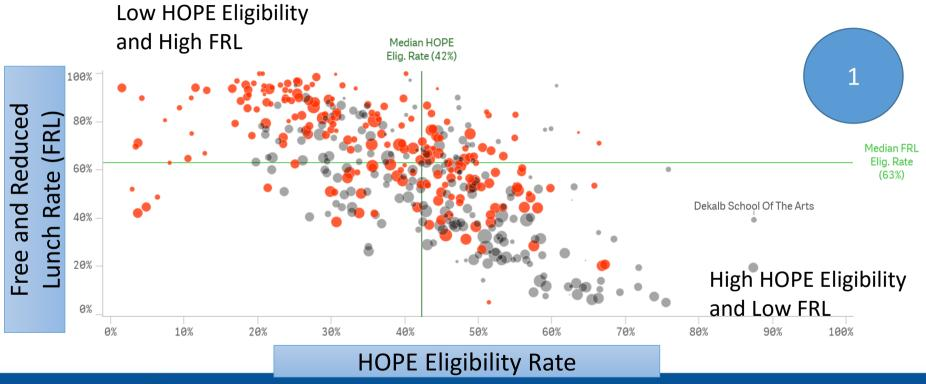


Geographic visualization of all data





## 1. The High Schools Plot

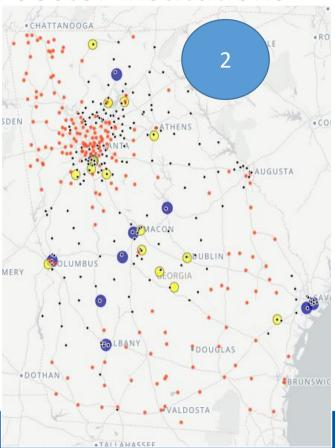






### 2. GA Map with HS and Sector Institutions

- USG Institution
- USG SatelliteCampus
- High school with potential to grow market share
- High school at or above average USG market share







# 3. Individual High School Details

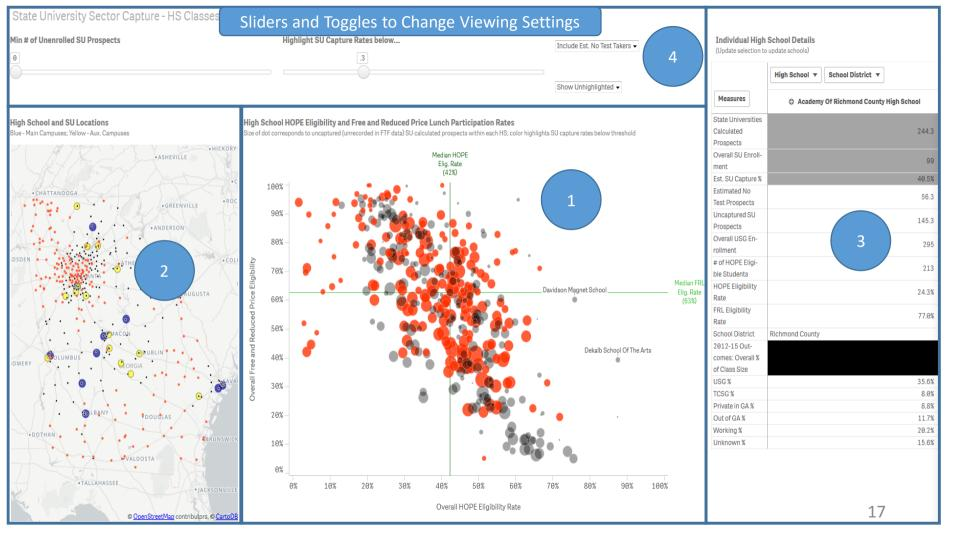
#### **Individual High School Details**

(Update selection to update schools)

	High School ▼ School District ▼	
Measures	Berkmar High School	Norcross High School
State Universities Calculated Prospects	549.3	603.3
Overall SU Enrollment	56	119
Est. SU Capture %	10.2%	19.7%
Estimated No Test Prospects	133.1	120.1
Uncaptured SU Prospects	493.27	484.31
Overall USG Enrollment	800	1095
# of HOPE Eligible Students	710	899
HOPE Eligibility Rate	35.9%	37.7%
FRL Eligibility Rate	80.5%	65.3%
School District	Gwinnett County	Gwinnett County
2012-15 Outcomes: Overall % of Class Size		
USG %	43.0%	48.4%
TCSG %	5.1%	1.5%
Private in GA %	4.7%	3.9%
Out of GA %	5.5%	14.2%
Working %	20.8%	15.4%
Unknown %	20.4%	16.5%











### Thank You

#### Mathew Hauer, Ph.D.

Carl Vinson Institute of Government

Applied Demographer, State Services and Decision Support Division

hauer@uga.edu

#### **Minsoo Kim**

Carl Vinson Institute of Government

Data Scientist, State Services and Decision Support Division mk4747@uga.edu

### Estimated Maximal Market Share

#### From Fall 2012 to Fall 2015

